# UNIVERSITY

# Gender and Racial Bias in Representations of Scientists

Andrea Sanchez and Melissa Lehman Lynn University • College of Arts and Sciences

Address correspondence to: asanchez4@email.lynn.edu

OVERALL

■ Male ■ Female

0.47

0.53

## Introduction

- Underrepresentation within the scientific community based on gender and race
- A roughly equal number of female and male students enroll in programs related to science, technology, engineering, and mathematics (STEM) fields However,
  - Twice the number of males receive doctoral degrees
  - Males are more likely to hold longer contracts and leadership positions compared to females (NSF, 2020; Palermo et al., 2008)
- Females are less likely to stay in science due to a lack of female role models (Blickenstaff, 2005)

## This may be due to:

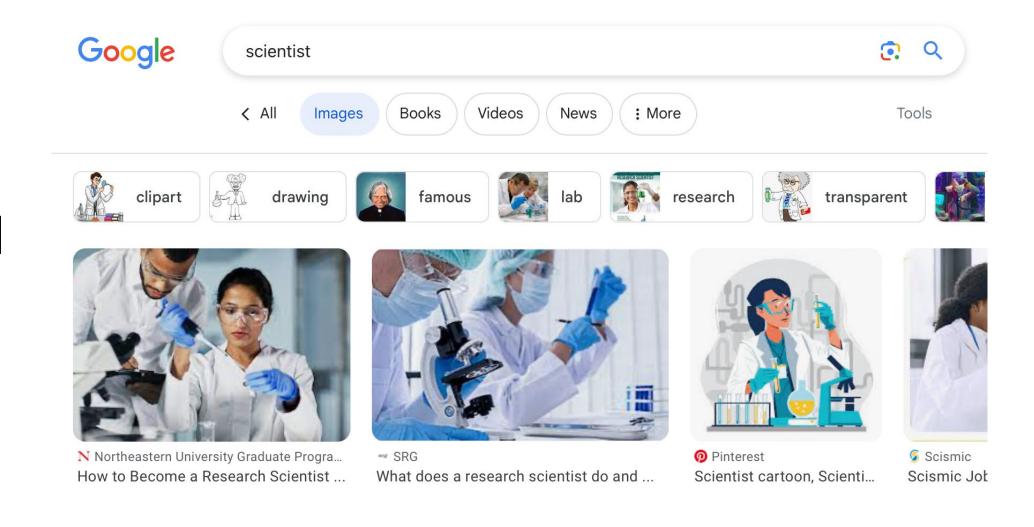
- The negative perceptions surrounding females in science
- Scientists being seen as a stereotypical male role (Miller et al., 2018)
- Although research on racial bias in science is limited, underrepresentation of minorities exists (NSF, 2021)
- We conducted three studies to examine whether there is gender or racial bias in media representations of scientists or in people's perceptions of scientists

#### References

- Blickenstaff, J. C. (2005). Women and science careers: Leaky pipeline or gender filter? Gender and Education, 17, 369 – 386.
- Miller, D.I., Nolla, K.M., Eagly, A.H., & Uttal, D.H. (2018). The development of children's gender-science stereotypes: a metaanalysis of 5 decades of U.S. draw-a-scientist studies. Child Development, 89(6), 1943-1955. https://doi.org/10.1111/cdev.1303
- National Science Foundation (2020). National Center for Science and Engineering Statistics, Survey of Doctorate Recipients. https://ncsesdata.nsf.gov/home
- National Science Foundation (2021). Women, Minorities, and Persons with Disabilities in Science and
- Engineering. <a href="https://ncses.nsf.gov/pubs/nsf21321">https://ncses.nsf.gov/pubs/nsf21321</a> Palermo, S., Giuffra, E., Arzenton, V. and Bucchi, M. (2008), Gender and science. EMBO Reports, 9, 494-495.
- https://doi.org/10.1038/embor.2008.82

# Study 1: Scientist Image Search

**Method:** Utilizing Google's Image search, we collected the first 100 image results when searching for "scientist"



- The images were classified by gender and race of the individual(s) in the image and the content of its associated webpage
- Content classification include STEM, gender, race, health, and education

# Study 2: Imagine a Scientist

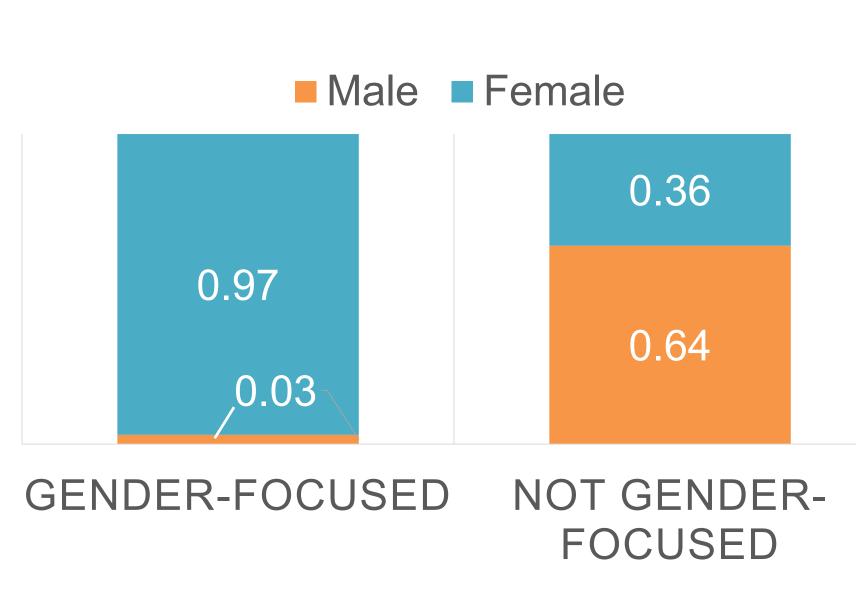
- Method: Using an online survey, participants were instructed to visualize a "scientist" and select from two set of images the image that best fit their visualization
- Individuals in images varied in gender and race
  - Black, East Asian, Latino, South Asian, and White faces
- One set of images included individuals in a laboratory setting, and one included headshots
- Participants also listed 10 adjectives related to scientists

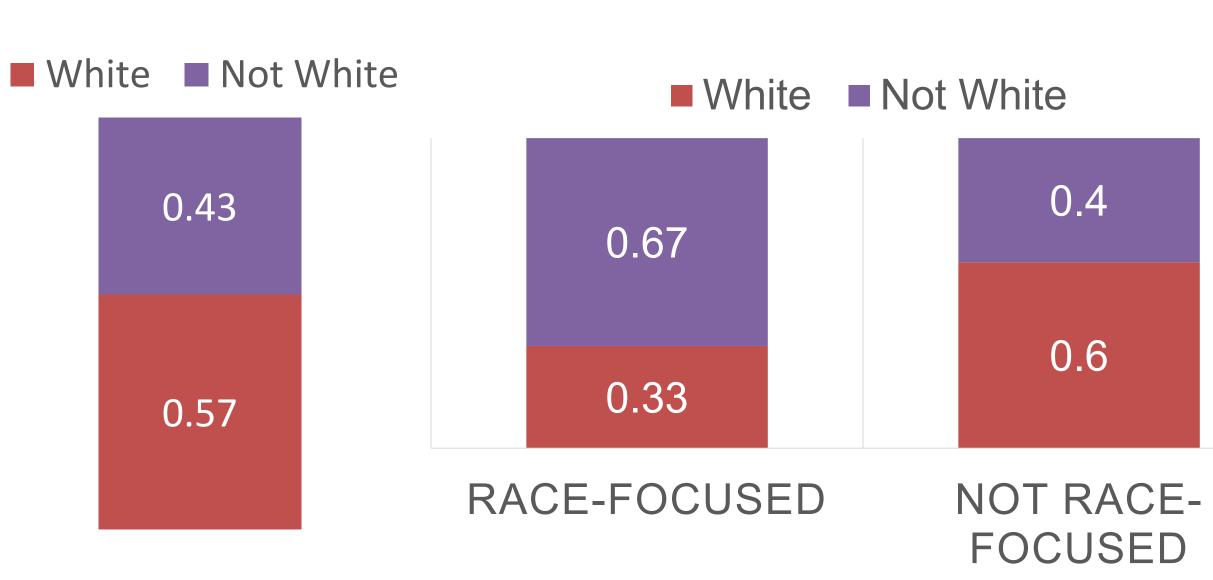




Sample images from the labsetting set and headshot set from survey.

# Results





- Articles focused on STEM, health and education also showed racial and gender differences
  - Education: more non-white faces
- STEM and health: more female faces

## Results

- Female faces were selected more frequently (60%)
- Latino faces were selected most frequently in the headshot images set (30%)
- Black faces were selected least frequently in both sets

# Study 3: Scientist Adjectives

Method: Using an online survey, participants rated 77 adjectives about scientists (collected from Study 2) as feminine or masculine





#### Results

Ratings did not significantly differ from neutral (i.e. no bias towards masculine or feminine)

#### Most masculine words:

- strong
- arrogant
- expert
- mad
- brave

- Most feminine words:
  - thoughtful
  - kind
  - detailed
  - caring
  - passionate