

Child Poverty in America Vulnerable Ones Left Behind

Aarif Khan Marieliana Cadet



Why Child Poverty?

What is Child Poverty?



Challenges

Health

Education

Unemployment

Household Environment







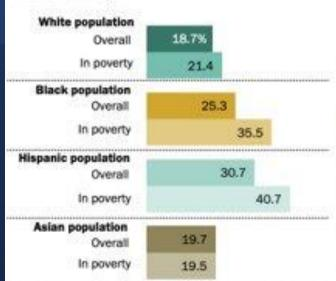
Covid-19 Sent Poverty Rate Soaring

- Monthly child poverty rate prior the pandemic was 18.7% (Boghani, 2020)
- ❖ Increased 21.4% in August of 2020 (Boghani, 2020)

Statistical Findings

Children overrepresented among Black and Hispanic populations in poverty

Children's share of ...



Note: Children include those who are younger than 18. The White population includes those who report being only one race and are not Hispanic. Respondents could choose more than one race; White, Black and Asian children include only the single-race components of their populations. Hispanics are of any race. Source: Pew Research Center analysis of 2019 U.S. Census Bureau income and poverty data.

PEW RESEARCH CENTER



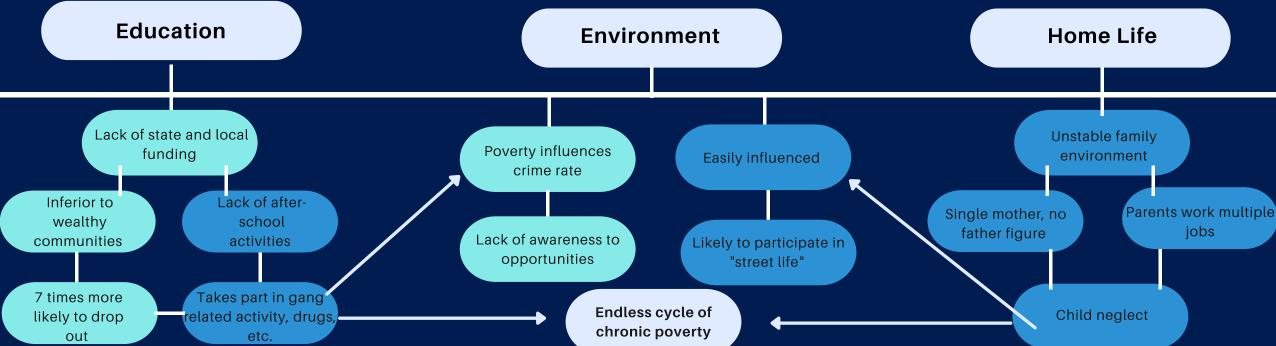
- Texas, 1.4 million children living in poverty (Stebbins, 2020).
- Florida 3rd most,737, 415 children living in poverty (Stebbins, 2020).



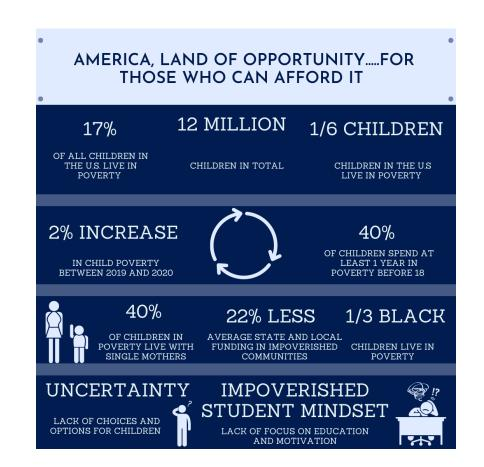
CHILDREN IN POVERTY IN AMERICA

Visual Map





Iceberg Model



PATTERNS OF BEHAVIOR SYSTEM STRUCTURE MENTAL MODELS

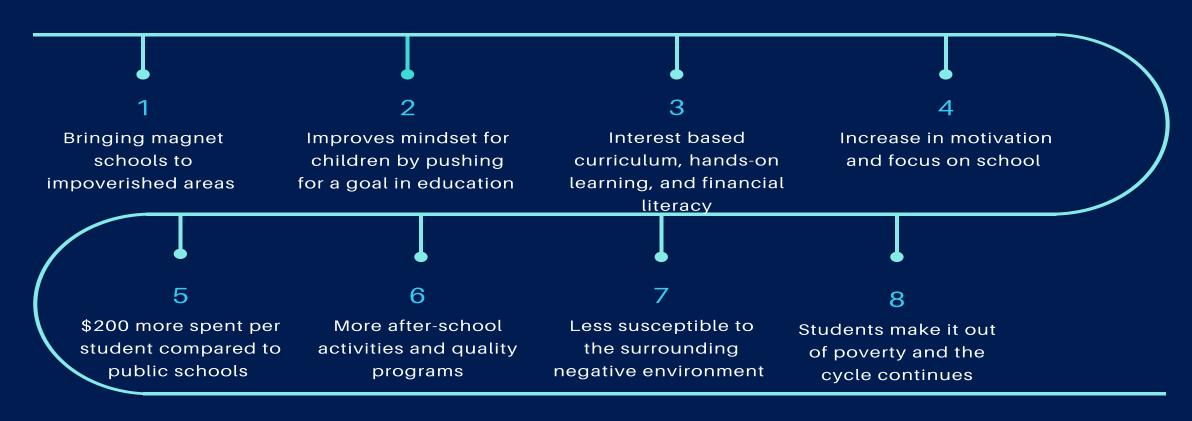
Magnetic Connection



Our Impact

Pathway Through Magnetic Connection

Solutions Mapping



Acknowledgement

❖ We would like to express a deepest appreciation and special thanks to my faculty sponsor, Dr. Wayne Law, department of college of arts and science who gave us this golden opportunity to do this amazing project on the social issue, poverty and provided guidance along the way during this project.

